

Malloc Bootcamp

Minji, Pallavi, Gauri

October 27, 2019

Agenda

- Conceptual Overview
 - Explicit List
 - Segregated list
 - Splitting, coalescing
 - Hints on hints
- Advanced debugging with GDB
 - Fun GDB tricks
- Writing a good heap checker
- Appendix

Conceptual Outline

Me: *recompiles code I
know damn well I didn't change*

code breaks

Also me:

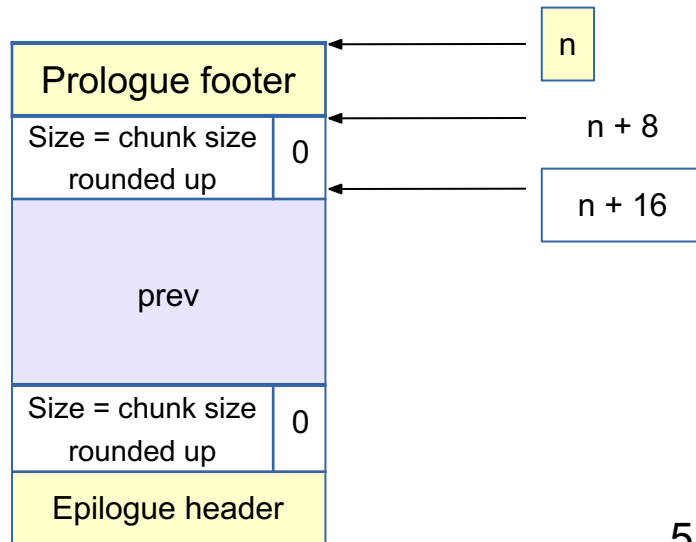
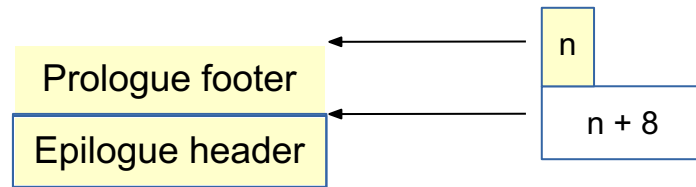


Dynamic Memory Allocation

- Used when
 - we don't know at compile-time how much memory we will need
 - when a particular chunk of memory is not needed for the entire run
 - lets us reuse that memory for storing other things
- Important terms:
 - malloc/calloc/realloc/free
 - mem_sbrk
 - payload
 - fragmentation (external vs internal)
 - Splitting / coalescing

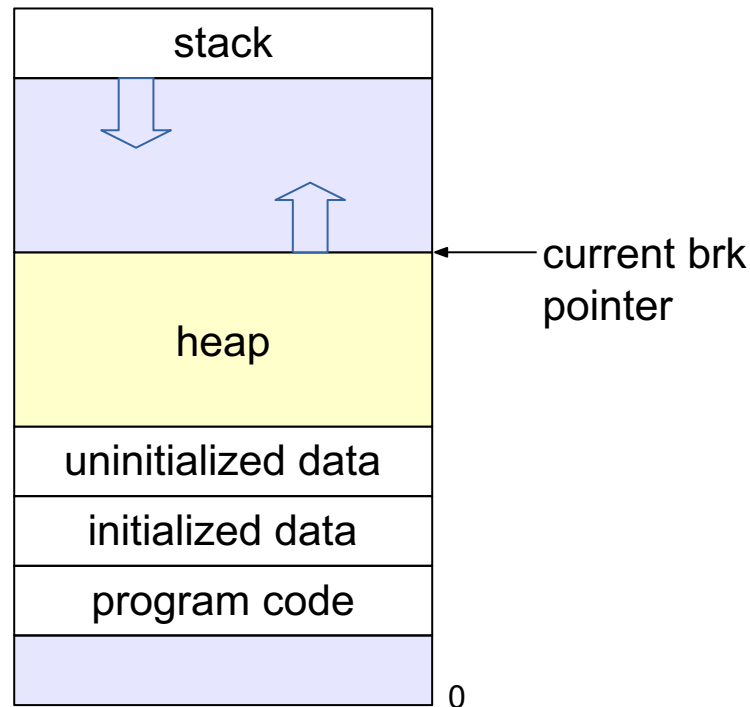
mm_init

- Why prologue footer and epilogue header?
- Payload must be 16-byte aligned
- But, the size of payload doesn't have to be a multiple of 16 - just the block does!
- Things malloc'd must be within the prologue and epilogue



If We Can't Find a Usable Free Block

- Assume an implicit list implementation
- Need to extend the heap
 - `mem_sbrk()`
 - `sbrk(num_bytes)` allocates space and returns pointer to start
 - `sbrk(0)` returns a pointer to the end of the current heap
- For speed, extend the heap by a little more than you need immediately
 - use what you need out of the new space, add the rest as a free block
 - What are some tradeoffs you can

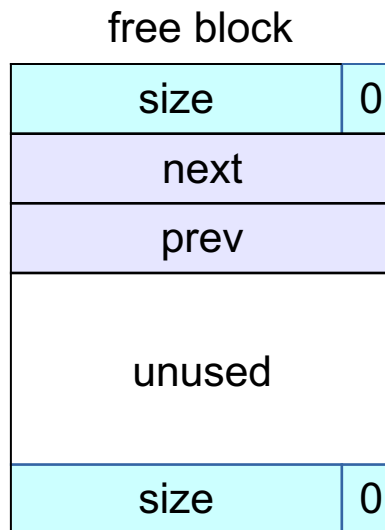
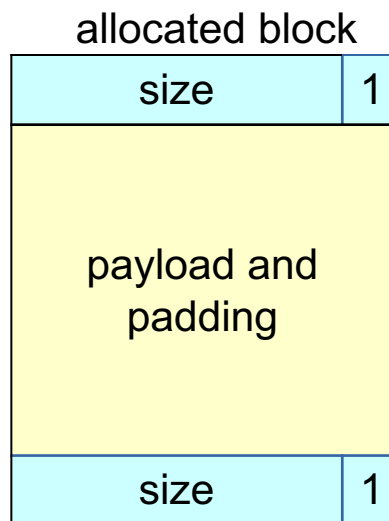


Tracking Blocks: Explicit

List

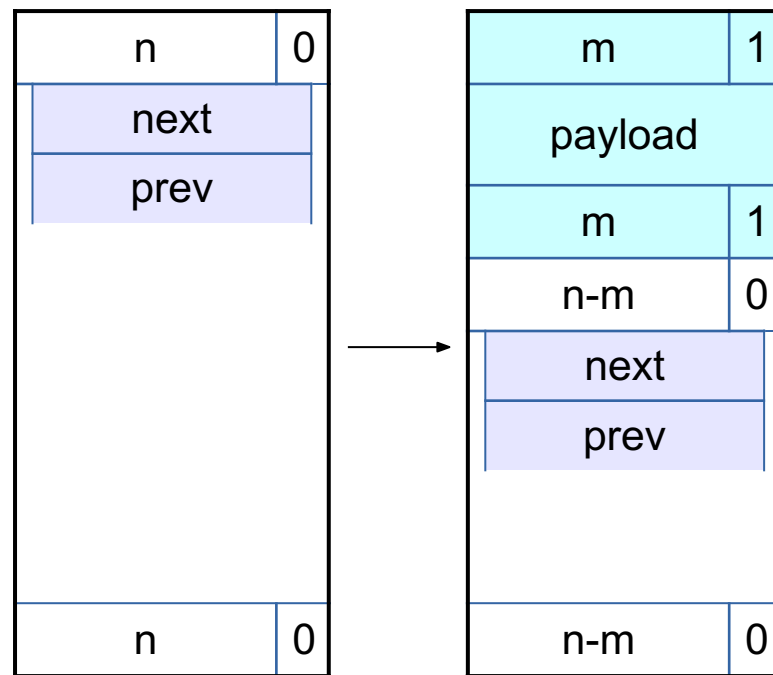
▪ Maintain a list of *free* blocks instead of *all* blocks

- means we need to store forward/backward pointers, not just sizes
- we only track free blocks, so we can store the pointers in the payload area!
- need to store size at end of block too, for coalescing



Splitting a Block

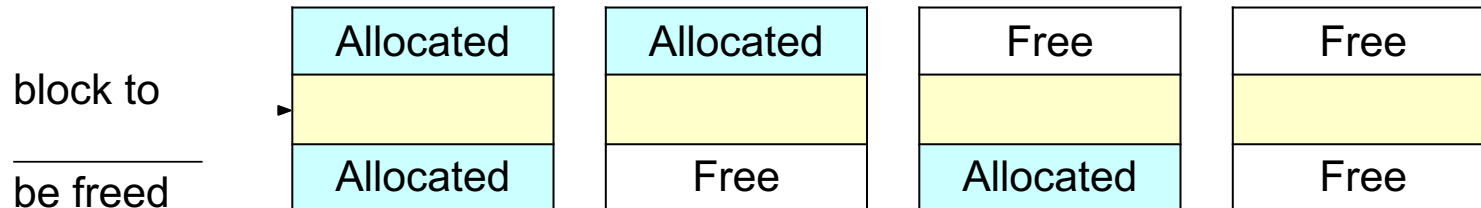
- If the block we find is larger than we need, split it and leave the remainder for a future allocation
 - explicit lists: correct previous and next pointers
 - Segregated lists: same as explicit
- When would we **not** split a block?



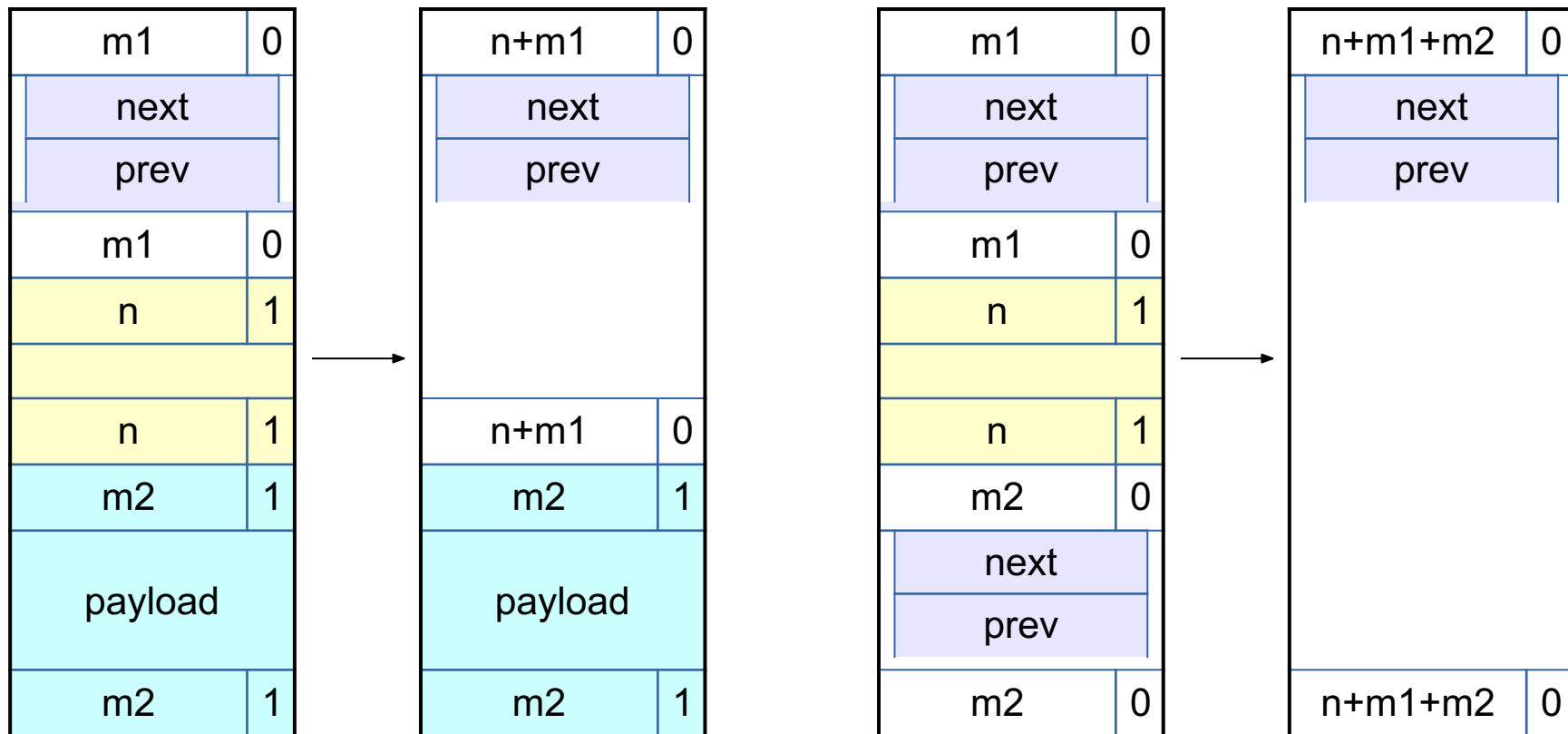
Coalescing Memory

- Combine adjacent blocks if both are free
 - **explicit lists**: look forward and backward **in the heap**, using block sizes, **not** next/prev

- Four cases:



Coalescing Memory



Design Considerations

- Finding a matching free block
 - First fit vs. next fit vs. best fit vs. “good enough” fit
 - continue searching for a closer fit after finding a big-enough free block?
- Free block ordering
 - LIFO, FIFO, or address-ordered?
- When to coalesce
 - while freeing a block or while searching for free memory?
- How much memory to request with `sbrk()`
 - larger requests save time in system calls but increase maximum memory use

Hints on hints

For the final, you must greatly increase the utilization and keep a high throughput.

- Reducing external fragmentation requires achieving something closer to best-fit allocated
 - Using a better fit algorithm
 - Combine with a better data structure that lets you run more complex algorithms
- Reducing internal fragmentation requires reducing data structure overhead and using a 'good' free block

Segregated Lists

- Multiple explicit lists where the free blocks are of a certain size range
- Increases throughput and raises probability of choosing a better-sized block
- Need to decide what size classes (only 128 bytes of stack space)
 - Diminishing returns
 - What do you do if you can't find something in the current size class?
- RootSizeClass1 -> free-block 1 -> free-block 2 -> free-block 3 ->
- RootSizeClass2 -> free-block 1 -> free-block 2 -> free-block 3 -> ...
- RootSizeClass3 -> free-block 1 -> free-block 2 -> free-block 3 -> ...
- ...

Modularity and Design

- Now you need to have more than one list
 - List operations are the same for all lists
 - Insert
 - Remove
 - Deciding which size class a block should go into
 - 14 if statements :(
 - A small **const** array of sizes + a loop :)
- It would be quite painful to maintain copy-pasted code
 - Abstractions are nice - it's what CS is all about!

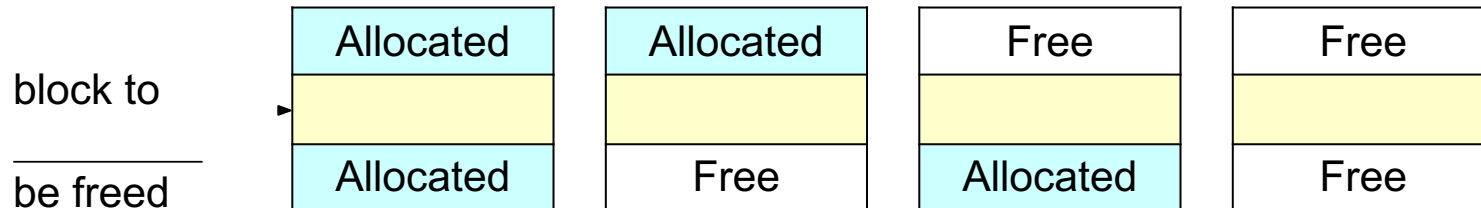
Modularity and Design

- Make sure you have modular, extensible code
 - It will save you a lot of time spent debugging and style points
 - It will make you happy when you come back to your code
 - In 6 days when you start the final submission
 - Or in 6 hours if you're missing sleep - please get some rest!
 - It will make it easier to explain to students when you become a TA later :)
- Labs in this course are NOT meant to be done in one sitting
- Labs in this course are NOT meant to be done in 2-3 nights
- Plan ahead, leave plenty of time for **design**
 - Measure twice, cut once
- Take a break between sittings
 - Your brain can keep working subconsciously
 - Leave time for “aha!” moments

Coalescing Memory

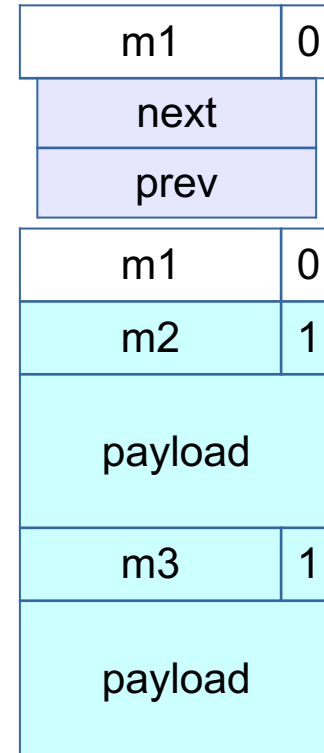
- Combine adjacent blocks if both are free
 - **segregated lists**: look forward and back using block sizes, then
 - Use the **size** of the **coalesced** block to determine the proper list
 - What else might you need to do to maintain your seglists?
 - Insert into list using the insertion policy (LIFO, address-ordered, etc.)

- Four cases:



Eliminate footers in allocated blocks

- Reduces internal fragmentation (increase utilization)
- Why do we need footers?
 - Coalescing blocks
 - What kind of blocks do we coalesce?
- Do we need to know the size of a block if we're not going to coalesce it?
- Based on that idea, can you design a method that helps you determine when to coalesce?
 - Hint: where could you store a little **bit** of extra information for each block?



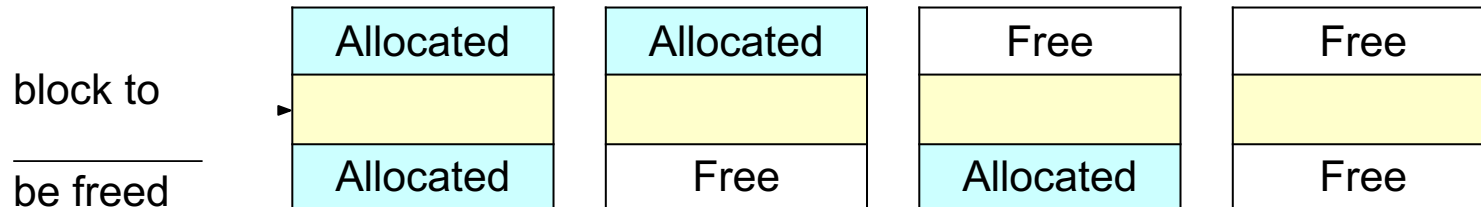
free
blocks
still have
footers

allocated
blocks
don't
have
footers!

Coalescing Memory

- Combine adjacent blocks if both are free
 - footerless**: if free, obtain info from footer then use next/prev

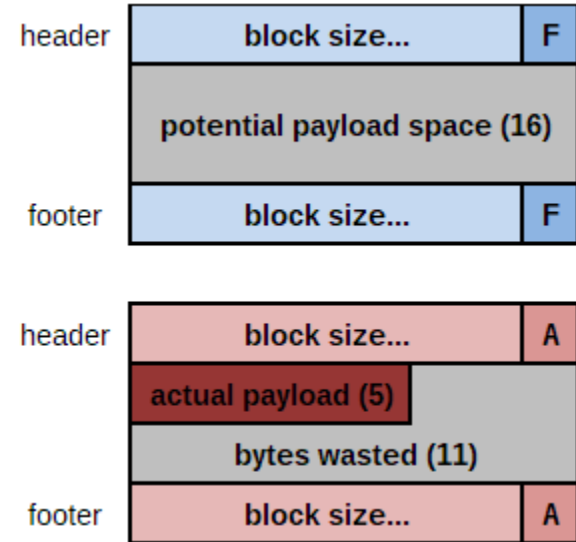
- Four cases:



Decrease the minimum block size


- Reduces internal fragmentation (increase utilization)
- Currently, min block size is 32.
 - 8 byte header
 - 16 byte payload (or 2 8 byte pointers for free)
 - 8 byte footer
- If you just need to malloc(5), and the payload size is 16 bytes, you waste 11 bytes.
- Must manage free blocks that are too small to hold the pointers for a **doubly** linked free list

9 bytes are wasted!
How can we prevent this?



Debugging: GDB & The Almighty Heap Checker

When your scattered print statements
don't reveal where the error is



What's better than printf? Using GDB

- Use GDB to determine where segfaults happen!
- **`gdb mdriver`** will open the malloc driver in gdb
 - Type `run` and your program will run until it hits the segfault!
- **`step/next`** - (abbrev. **`s/n`**) step to the next line of code
 - **`next`** steps over function calls
- **`finish`** - continue execution until end of current function, then break
- **`print <expr>`** - (abbrev. **`p`**) Prints **any C-like expression** (including results of function calls!)
 - Consider writing a heap printing function to use in GDB!
- **`x <expr>`** - Evaluate `<expr>` to obtain address, then examine memory at that address
 - **`x /a <expr>`** - formats as address
 - See **`help p`** and **`help x`** for information about more formats

Using GDB - Fun with frames

- **backtrace** - (abbrev. **bt**) print call stack up until current function
 - **backtrace full** - (abbrev. **bt full**) print local variables in each frame

```
(gdb) backtrace
```

```
#0      find_fit
```

```
(...)
```

```
#1      mm_malloc (...)
```

```
#2      0x0000000000403352 in
```

```
eval_mm_valid (...) #3  run_tests (...)
```

```
#4      0x0000000000403c39 in main (...)
```

- **frame 1** - (abbrev. **f 1**) switch to mm_malloc's stack frame
 - Good for inspecting local variables of calling functions

Using GDB - Setting breakpoints/watchpoints

- **break mm_checkheap** - (abbrev. **b**) break on “mm_checkheap()”
 - **b mm.c:25** - break on line 25 of file “mm.c” - **very useful!**
- **b find_fit if size == 24** - break on function “find_fit()” if the local variable “size” is equal to 24 - “**conditional breakpoint**”
- **watch heap_listp** - (abbrev. **w**) break if value of “heap_listp” changes - “**watchpoint**”
- **w block == 0x80000010** - break if “block” is equal to this value
- **w *0x15213** - watch for changes at memory location 0x15213
 - Can be *very* slow
- **rwatch <thing>** - stop on reading a memory location
- **awatch <thing>** - stop on *any* memory access

Heap Checker

- `int mm_checkheap(int verbose);`
- critical for debugging
 - **write this function early!**
 - update it when you change your implementation
 - check all heap invariants, make sure you haven't lost track of any part of your heap
 - check should pass if and only if the heap is truly well-formed
 - should only generate output if a problem is found, to avoid cluttering up your program's output
- meant to be correct, **not** efficient
- call before/after major operations **when the heap should be well-formed**

Heap Invariants (**Non-Exhaustive**)

- Block level
 - What are some things which should always be true of every block in the heap?

Heap Invariants (**Non-Exhaustive**)

- Block level
 - header and footer match
 - payload area is aligned, size is valid
 - no contiguous free blocks unless you defer coalescing
- List level
 - What are some things which should always be true of every element of a free list?

Heap Invariants (**Non-Exhaustive**)

- Block level
 - header and footer match
 - payload area is aligned, size is valid
 - no contiguous free blocks unless you defer coalescing
- List level
 - next/prev pointers in consecutive free blocks are consistent
 - no allocated blocks in free list, all free blocks are in the free list
 - no cycles in free list unless you use a circular list
 - each segregated list contains only blocks in the appropriate size class
- Heap level
 - What are some things that should be true of the heap as a whole?

Heap Invariants (**Non-Exhaustive**)

- Block level
 - header and footer match
 - payload area is aligned, size is valid
 - no contiguous free blocks unless you defer coalescing
- List level
 - next/prev pointers in consecutive free blocks are consistent
 - no allocated blocks in free list, all free blocks are in the free list
 - no cycles in free list unless you use a circular list
 - each segregated list contains only blocks in the appropriate size class
- Heap level
 - all blocks between heap boundaries, correct sentinel blocks (if used)

How to Ask for Help

- Be specific about what the problem is, and how to cause it
 - **BAD:** “My program segfaults.”
 - **GOOD:** “I ran mdriver in gdb and it says that a segfault occurred due to an invalid next pointer, so I set a watchpoint on the segfaulting next pointer. How can I figure out what happened?”
 - **GOOD:** “My heap checker indicates that my segregated list has a block of the wrong size in it after performing a coalesce(). Why might that be the case?”
 - What sequence of events do you expect around the time of the error? What part of the sequence has already happened?
- Have you written your mm_checkheap function, and is it working?
 - We **WILL** ask to see it!
- Use a rubber duck!

If You Get Stuck

■ ***Please read the writeup!***

- CS:APP Chapter 9
- View lecture notes and course FAQ at <http://www.cs.cmu.edu/~213>
- Office hours Sunday through Friday 5:30-9:30pm in GHC 5207
- Post a **private** question on Piazza
- Obtain a rubber duck at <https://tinyurl.com/malloc-f18>

APPENDIX

Anonymous Structs/Unions

Same idea with unions.
For the difference
between unions and
structs, refer to the C
bootcamp slides.

```
struct A {
    int x;
    struct B {
        int y;
        float z;
    } my_b;
} my_a;
```

struct
name

member
name

int

my_a.x

struct B

my_a.my_b.y

```
struct A {
    int x;
    struct B {
        int y;
        float z;
    };
} my_a;
```

- What is the type of x?
- How do we access x or my_a?
- What is the type of my_b?

struct B

- How do we access y of my_a?

my_a.y

Zero-Length Arrays

```
struct line {  
    int length;  
    char contents[0];  
};  
  
int main() {  
    struct line my_line;  
    printf("sizeof(contents) = %zu\n",    sizeof(L.contents)); // 0  
    printf("sizeof(struct line) = %zu\n", sizeof(struct line)); // 4  
}
```


- It's a GCC extension - not part of the C specification!
- Must be at the end of a struct / union
- It simply allows us to represent variable-length structures
- **sizeof** on a zero-length array returns zero

Internal Fragmentation

- Occurs when the *payload* is smaller than the block size
 - due to alignment requirements
 - due to management overhead
 - as the result of a decision to use a larger-than-necessary block
- Depends on the current allocations, i.e. the pattern of *previous* requests

Internal Fragmentation

- Due to alignment requirements – the allocator doesn't know how you'll be using the memory, so it has to use the strictest alignment:
 - `void *m1 = malloc(13); void *m2 = malloc(11);`
 - `m1` and `m2` both have to be aligned on 8-byte boundaries



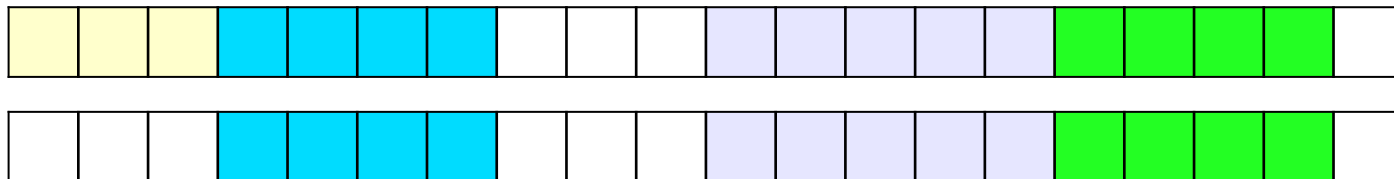
External Fragmentation

- Occurs when the total free space is sufficient, but no single free block is large enough to satisfy the request
- Depends on the pattern of *future* requests
 - thus difficult to predict, and any measurement is at best an estimate
- Less critical to malloc traces than internal fragmentation

p5 = malloc(4)

free(p1)

p6 = malloc(5)



Oops! Seven bytes available, but not in one chunk....

C: Pointer Arithmetic

- Adding an integer to a pointer is different from adding two integers
- The value of the integer is always multiplied by the size of the type that the pointer points at
- Example:
 - `type_a *ptr = ...;`
 - `type_a *ptr2 = ptr + a;`
- is really computing
 - `ptr2 = ptr + (a * sizeof(type_a));`
 - i.e. `lea (ptr, a, sizeof(type_a)), ptr2`

C: Pointer Arithmetic

- `int *ptr = (int*)0x152130;`

- `int *ptr2 = ptr + 1;`

- `char *ptr = (char*)0x152130;`

- `char *ptr2 = ptr + 1;`

- `char *ptr = (char*)0x152130;`

- `void *ptr2 = ptr + 1;`

- `char *ptr = (char*)0x152130;`

- `char *p2 = ((char*)((int*)ptr)+1));`

C: Pointer Arithmetic

- `int *ptr = (int*)0x152130;`

`int *ptr2 = ptr + 1; // ptr2 is 0x152134`

- `char *ptr = (char*)0x152130;`

`char *ptr2 = ptr + 1; // ptr2 is 0x152131`

- `char *ptr = (char*)0x152130;`

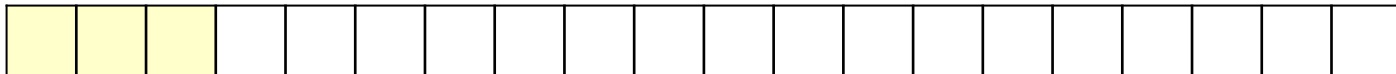
`void *ptr2 = ptr + 1; // ptr2 is still 0x152131`

- `char *ptr = (char*)0x152130;`


`char *p2 = ((char*)((int*)ptr)+1)); // p2 is 0x152134`

Dynamic Memory Allocation: Example


p1 = malloc(3)




p2 = malloc(7)




p3 = malloc(5)




free(p2)



p4 = malloc(4)



p5 = malloc(4)



The Memory-Block Information Data Structure

- Requirements:
 - tells us where the blocks are, how big they are, and whether they are free
 - must be able to update the data during calls to malloc and free
 - need to be able to find the **next free block** which is a “good enough fit” for a given payload
 - need to be able to quickly mark a block as free or allocated
 - need to be able to detect when we run out of blocks
 - what do we do in that case?
- The only memory we have is what we're handing out
 - ...but not all of it needs to be payload! We can use part of it to store the block information.

Finding a Free Block

- First Fit

- search from beginning, use first block that's big enough
- linear time in total number of blocks
- can cause small “splinters” at beginning of list

- Next Fit

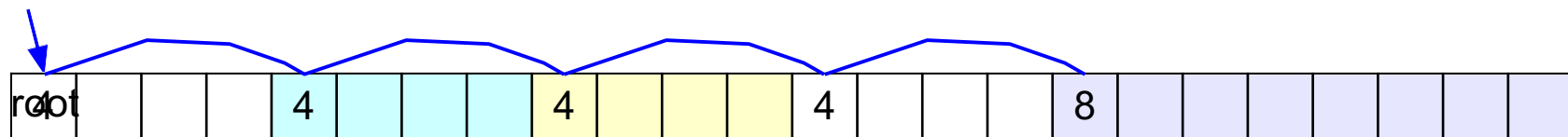
- start search from where previous search finished
- often faster than first fit, but some research suggests worse fragmentation

- Best Fit

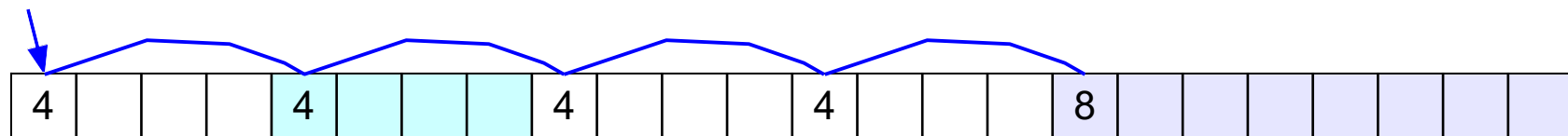
- search entire list, use smallest block that's big enough
- keeps fragments small (less wasted memory), but slower than first fit

Freeing Blocks

- Simplest implementation is just clearing the “allocated” flag
- but leads to external fragmentation



free(p)



malloc(8)

Oops!



Insertion Policy

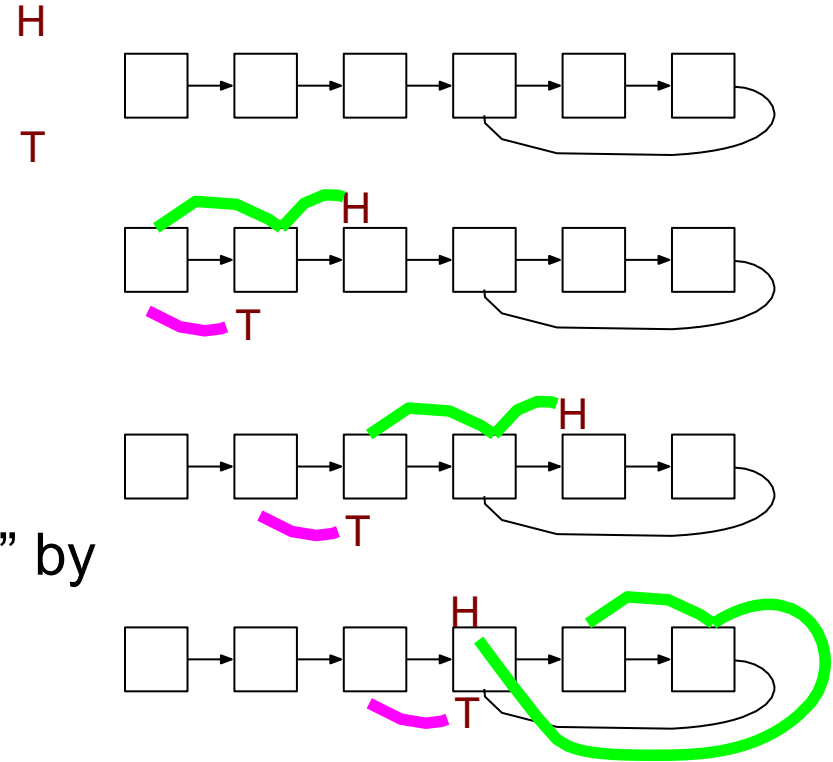
- Where do you put a newly-freed block in the free list?
 - LIFO (last-in-first-out) policy
 - add to the beginning of the free list
 - pro: simple and constant time (very fast)
block->next = freelist; freelist = block;
 - con: studies suggest fragmentation is worse
 - Address-ordered policy
 - insert blocks so that free list blocks are always sorted by address
 $\text{addr}(\text{prev}) < \text{addr}(\text{curr}) < \text{addr}(\text{next})$
 - pro: lower fragmentation than LIFO
 - con: requires search

C: Pointer Casting

- Notation: (b^*) a “casts” a to be of type b^*
- Casting a pointer doesn't change the bits!
 - `type_a *ptr_a=...; type_b *ptr_b=(type_b*)ptr_a;`
makes `ptr_a` and `ptr_b` contain identical bits
- But it does change the behavior when dereferencing
 - because we *interpret* the bits differently
- Can cast `type_a*` to long/unsigned long and back
 - pointers are really just 64-bit numbers
 - such casts are important for mallocab
 - but be careful – this can easily lead to hard-to-find errors

Cycle Checking: Hare and Tortoise Algorithm

- This algorithm detects cycles in linked lists
- Set two pointers, called “hare” and “tortoise”, to the beginning of the list
- During each iteration, move “hare” forward by two nodes, “tortoise” by one node
 - if “tortoise” reaches the end of the list, there is no cycle
 - if “tortoise” equals “hare”, the list has a cycle



Debugging Tip: Using the Preprocessor

- Use conditional compilation with `#if` or `#ifdef` to easily turn debugging code on or off

```
#ifdef DEBUG
#define DBG_PRINTF(...)    fprintf(stderr, __VA_ARGS__)
#define CHECKHEAP(verbose) mm_checkheap(verbose)
#else
#define DBG_PRINTF(...)
#define CHECKHEAP(verbose)
#endif /* DEBUG */
```

```
// comment line below to disable debug code!
#define DEBUG

void free(void *p) {
    DBG_PRINTF("freeing %p\n", p);
    CHECKHEAP(1);
    ...
}
```

Debugging Tip: Using the Preprocessor (contd)

```
#define DEBUG
```

```
void free(void *p) {  
    DBG_PRINTF("freeing %p\n", p);  
    CHECKHEAP(1);  
    ...  
}
```

preprocessor magic

```
void free(void *p) {  
    fprintf(stderr, "freeing %p\n", p);  
    mm_checkheap(1);  
    ...  
}
```

Replaced with debug code!

```
// #define DEBUG
```

```
void free(void *p) {  
    DBG_PRINTF("freeing %p\n", p);  
    CHECKHEAP(1);  
    ...  
}
```

preprocessor magic

```
void free(void *p) {  
    ...  
}
```

Debug code gone!

Header Reduction

- **Note:** this is completely optional and generally **discouraged** due to its relative difficulty
 - Do **NOT** attempt unless you are satisfied with your implementation as-is
- When to use 8 or 4 byte header? (must support all possible block sizes)
- If 4 byte, how to ensure that payload is aligned?
- Arrange accordingly
- How to coalesce if 4 byte header block is followed by 8 byte header block?
- Store extra information in headers

