

Programming Problems

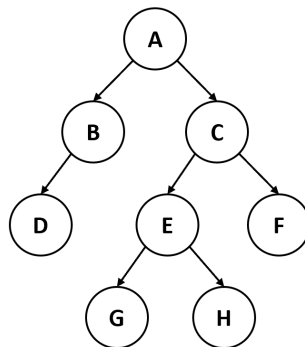
For each of these problems (unless otherwise specified), write the needed code directly in the Python file, in the corresponding function definition.

All programming problems may also be checked by running 'Run File As Script' on the starter file, which calls the function `testAll()` to run test cases on all programs.

#1 - `getLeftmost(t)` - 10pts

Can attempt after Trees lecture

Write the function `getLeftmost(t)` that takes a binary tree in our dictionary format and returns the contents of the **leftmost** child of that tree. This is the child we reach if we keep moving down and left from the root node until we cannot go left any further. For example, in the tree:



Which is represented as the dictionary:

```
t = { "contents" : "A",
      "left" : { "contents" : "B",
                  "left" : { "contents" : "D", "left" : None, "right" : None},
                  "right" : None },
      "right" : { "contents" : "C",
                  "left" : { "contents" : "E",
                              "left" : { "contents" : "G", "left" : None, "right" : None },
                              "right" : { "contents" : "H", "left" : None, "right" : None } },
                  "right" : { "contents" : "F", "left" : None, "right" : None } } }
```

We go from A to B, then from B to D, then we can't go left any further. "D" is the contents of the leftmost node and is returned when we call the function on t.

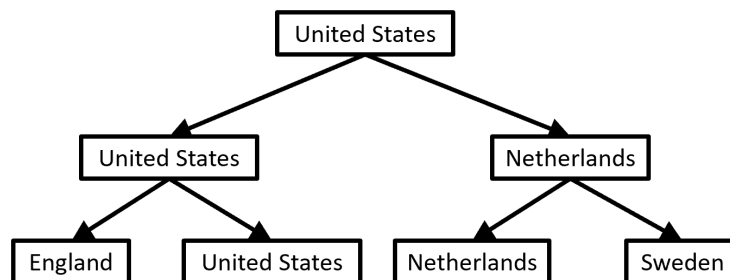
Hint: you can solve this using recursion, or you can just use a while loop.

#2 - getInitialTeams(bracket) - 15pts

Can attempt after Trees lecture

We can represent a tournament bracket from a sports competition as a binary tree. To do this, store the winning team as the root node. Its children are the winning team again, as well as the second-place team. In general, every node represents the winner of a match, and its two children are the two teams that competed in that match.

For example, the following bracket represents the last two rounds of the Women's World Cup in 2019.



In our binary tree dictionary format, this would look like:

```
t1 = { "contents" : "United States",
      "left" : { "contents" : "United States",
                  "left" : { "contents" : "England", "left" : None, "right" : None },
                  "right" : { "contents" : "United States", "left" : None, "right" : None } },
      "right" : { "contents" : "Netherlands",
                  "left" : { "contents" : "Netherlands", "left" : None, "right" : None },
                  "right" : { "contents" : "Sweden", "left" : None, "right" : None } }
    }
```

Write the function `getInitialTeams(bracket)` which takes a tournament bracket and returns a list of all the teams that participated in that tournament. For example, if the function is called on the tree above it might return `["England", "United States", "Netherlands", "Sweden"]`. You will need to implement this function **recursively** to access all the nodes. We recommend that you start by looking at the `sumNodes` and `listValues` examples from the slides.

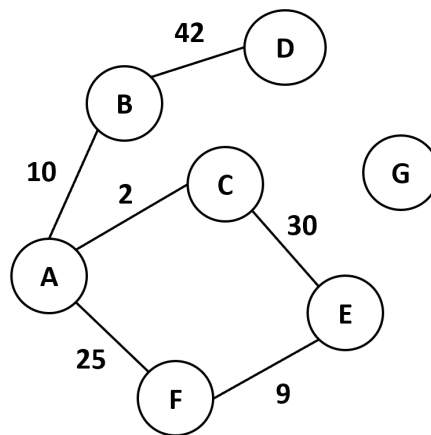
Hint 1: how can we get all of the teams to show up in the list exactly once? Every team occurs at the very beginning of the tournament, in the first set of matches. In the tree, this is represented by the **leaves**, so you should not include values on non-leaf nodes.

Hint 2: make sure the **type** you return is the same in both base and recursive cases!

#3 - largestEdge(g) - 15pts

Can attempt after Graphs lecture

We often want to find the **largest edge weight** in a graph. This can help us identify useful information, like the most congested street in a city or the two gas stops that are farthest apart on a highway. Write the function `largestEdge(g)` that takes a weighted graph in our dictionary format and returns a list holding two elements - the two endpoints of the edge with the largest weight in the graph. For example, in the graph:



Which is represented as the dictionary:

```
g = { "A" : [ [ "B", 10 ], [ "C", 2 ], [ "F", 25 ] ],
      "B" : [ [ "A", 10 ], [ "D", 42 ] ],
      "C" : [ [ "A", 2 ], [ "E", 30 ] ],
      "D" : [ [ "B", 42 ] ],
      "E" : [ [ "C", 30 ], [ "F", 9 ] ],
      "F" : [ [ "A", 25 ], [ "E", 9 ] ],
      "G" : [ ] }
```

The largest edge has the weight 42. That edge is between the nodes B and D, so if we call the function on that graph, it will return ["B", "D"] (or ["D", "B"] - the order doesn't matter).

To find the largest edge, modify the find-most-common/find-largest-item pattern we've discussed several times in class. Iterate over each of the nodes in the graph, then for each node iterate over each of that node's neighbors to visit each edge.

Note: to make this easier, you are guaranteed that all edge weights will be **positive** and there will be at least one edge in the graph.