Course Overview

15-213: Introduction to Computer Systems 1st Lecture, May 17, 2016

Instructor:

Brian Railing

The course that gives CMU its "Zip"!

Overview

- Course theme
- **■** Five realities
- How the course fits into the CS/ECE curriculum
- Academic integrity

Course Theme:


Abstraction Is Good But Don't Forget Reality


- Most CS and CE courses emphasize abstraction
 - Abstract data types
 - Asymptotic analysis
- These abstractions have limits
 - Especially in the presence of bugs
 - Need to understand details of underlying implementations
- Useful outcomes from taking 213
 - Become more effective programmers
 - Able to find and eliminate bugs efficiently
 - Able to understand and tune for program performance
 - Prepare for later "systems" classes in CS & ECE
 - Compilers, Operating Systems, Networks, Computer Architecture,
 Embedded Systems, Storage Systems, etc.


Great Reality #1:

Ints are not Integers, Floats are not Reals

- **■** Example 1: Is $x^2 \ge 0$?
 - Float's: Yes!









- Int's:
 - **40000 * 40000 --> 1600000000**
 - 50000 * 50000 --> ?
- **Example 2:** Is (x + y) + z = x + (y + z)?
 - Unsigned & Signed Int's: Yes!
 - Float's:
 - (1e20 + -1e20) + 3.14 --> 3.14
 - 1e20 + (-1e20 + 3.14) --> ??

Computer Arithmetic

Does not generate random values

Arithmetic operations have important mathematical properties

Cannot assume all "usual" mathematical properties

- Due to finiteness of representations
- Integer operations satisfy "ring" properties
 - Commutativity, associativity, distributivity
- Floating point operations satisfy "ordering" properties
 - Monotonicity, values of signs

Observation

- Need to understand which abstractions apply in which contexts
- Important issues for compiler writers and serious application programmers

Great Reality #2:

You've Got to Know Assembly

- Chances are, you'll never write programs in assembly
 - Compilers are much better & more patient than you are
- But: Understanding assembly is key to machine-level execution model
 - Behavior of programs in presence of bugs
 - High-level language models break down
 - Tuning program performance
 - Understand optimizations done / not done by the compiler
 - Understanding sources of program inefficiency
 - Implementing system software
 - Compiler has machine code as target
 - Operating systems must manage process state
 - Creating / fighting malware
 - x86 assembly is the language of choice!

Great Reality #3: Memory MattersRandom Access Memory Is an Unphysical Abstraction

Memory is not unbounded

- It must be allocated and managed
- Many applications are memory dominated

Memory referencing bugs especially pernicious

Effects are distant in both time and space

Memory performance is not uniform

- Cache and virtual memory effects can greatly affect program performance
- Adapting program to characteristics of memory system can lead to major speed improvements

Memory Referencing Bug Example

```
typedef struct {
  int a[2];
  double d;
} struct_t;

double fun(int i) {
  volatile struct_t s;
  s.d = 3.14;
  s.a[i] = 1073741824; /* Possibly out of bounds */
  return s.d;
}
```

```
fun(0) --> 3.14
fun(1) --> 3.14
fun(2) --> 3.1399998664856
fun(3) --> 2.00000061035156
fun(4) --> 3.14
fun(6) --> Segmentation fault
```

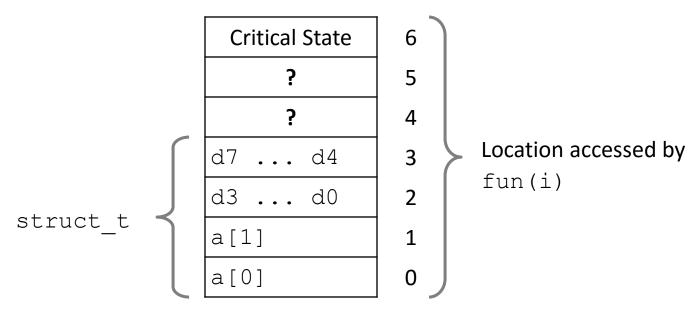
Result is system specific

Memory Referencing Bug Example

```
typedef struct {
  int a[2];
  double d;
} struct_t;
```

```
fun(0) --> 3.14
fun(1) --> 3.14
fun(2) --> 3.1399998664856
fun(3) --> 2.00000061035156
fun(4) --> 3.14
fun(6) --> Segmentation fault
```

Explanation:



Memory Referencing Errors

C and C++ do not provide any memory protection

- Out of bounds array references
- Invalid pointer values
- Abuses of malloc/free

Can lead to nasty bugs

- Whether or not bug has any effect depends on system and compiler
- Action at a distance
 - Corrupted object logically unrelated to one being accessed
 - Effect of bug may be first observed long after it is generated

How can I deal with this?

- Program in Java, Ruby, Python, ML, ...
- Understand what possible interactions may occur
- Use or develop tools to detect referencing errors (e.g. Valgrind)

Great Reality #4: There's more to performance than asymptotic complexity

- Constant factors matter too!
- And even exact op count does not predict performance
 - Easily see 10:1 performance range depending on how code written
 - Must optimize at multiple levels: algorithm, data representations, procedures, and loops
- Must understand system to optimize performance
 - How programs compiled and executed
 - How to measure program performance and identify bottlenecks
 - How to improve performance without destroying code modularity and generality

Memory System Performance Example

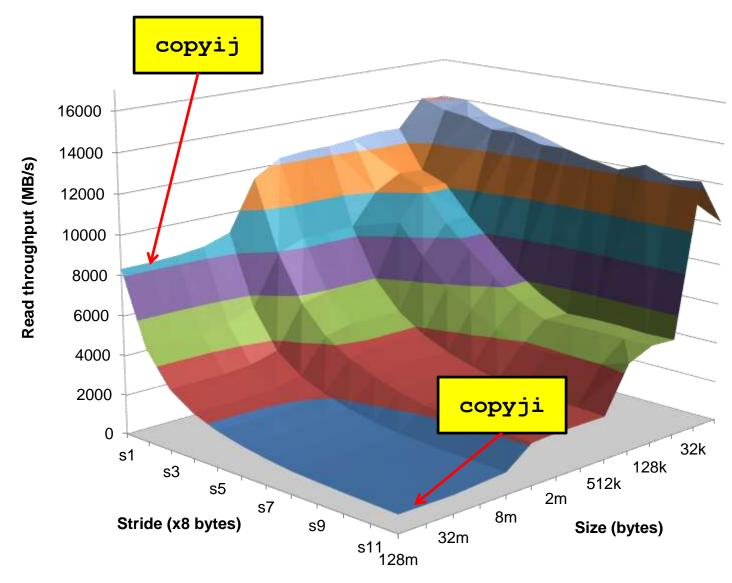
4.3ms

81.8ms

2.0 GHz Intel Core i7 Haswell

- Hierarchical memory organization
- Performance depends on access patterns
 - Including how step through multi-dimensional array

Why The Performance Differs



Great Reality #5:

Computers do more than execute programs

- They need to get data in and out
 - I/O system critical to program reliability and performance

They communicate with each other over networks

- Many system-level issues arise in presence of network
 - Concurrent operations by autonomous processes
 - Coping with unreliable media
 - Cross platform compatibility
 - Complex performance issues

Course Perspective

Most Systems Courses are Builder-Centric

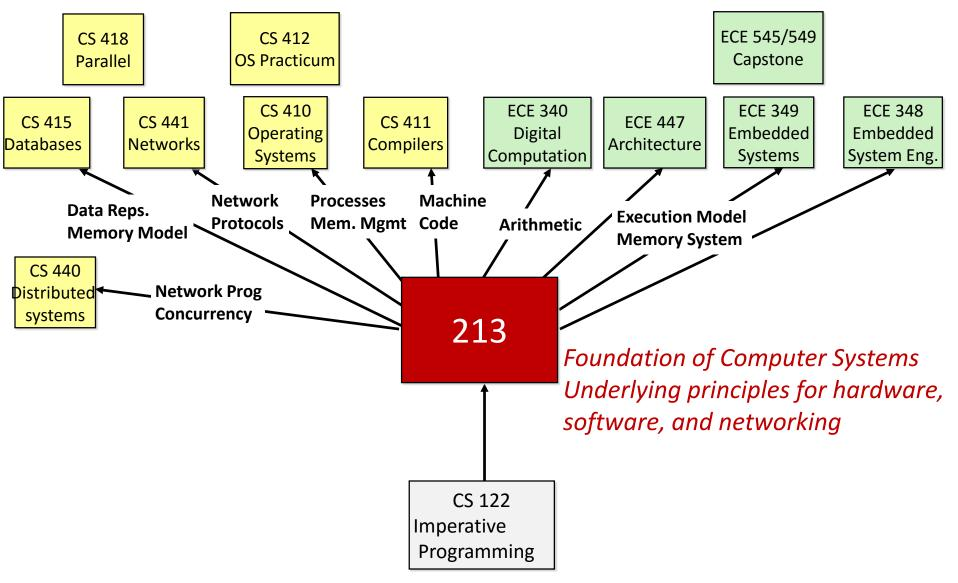
- Computer Architecture
 - Design pipelined processor in Verilog
- Operating Systems
 - Implement sample portions of operating system
- Compilers
 - Write compiler for simple language
- Networking
 - Implement and simulate network protocols

Course Perspective (Cont.)

Our Course is Programmer-Centric

- Purpose is to show that by knowing more about the underlying system,
 one can be more effective as a programmer
- Enable you to
 - Write programs that are more reliable and efficient
 - Incorporate features that require hooks into OS
 - E.g., concurrency, signal handlers
- Cover material in this course that you won't see elsewhere
- Not just a course for dedicated hackers
 - We bring out the hidden hacker in everyone!

Role within CS/ECE Curriculum



Instructor



Brian Railing

15-213/18-213 and 15-513

15-213/18-213

- Only undergraduates
- 12 units
- Live lectures
- Lectures on TWR 12:00-1:20 (see website)
- Style grading on all labs
- Midterm 20% / Final 30%

15-513

- Only Masters students
- 6-12 units
 - If you have the proper background, take 6 credits
 - If this is all new to you, take 12 credits
- Lectures by video (on the website and panopto)
- Style grading on some labs
- Midterm 10% / Final 40%

Everything else is the same for all the courses

Lecture Style

- My goal is that today is the only "sage on a stage" class time
- You are going to be active learners
 - Come prepared to class based on the readings / videos
 - Practice and gain assessment feedback in class
 - Immediately address misconceptions with expert intervention
- If you have questions or concerns, please come by
 - Or ask your advisor

Cheating: Description

Please pay close attention, especially if this is your first semester at CMU

What is cheating?

- Sharing code: by copying, retyping, looking at, or supplying a file
- Describing: verbal description of code from one person to another.
- Coaching: helping your friend to write a lab, line by line
- Searching the Web for solutions
- Copying code from a previous course or online solution
 - You are only allowed to use code we supply, or from the CS:APP website

What is NOT cheating?

- Explaining how to use systems or tools
- Helping others with high-level design issues

See the course syllabus for details.

Ignorance is not an excuse

Cheating: Consequences

Penalty for cheating:

- Removal from course with failing grade (no exceptions!)
- Permanent mark on your record
- Your instructors' personal contempt
- If you do cheat come clean asap!

Detection of cheating:

- We have sophisticated tools for detecting code plagiarism
- Last Fall, 20 students were caught cheating and failed the course.
- Some were expelled from the University

Don't do it!

- Start early
- Ask the staff for help when you get stuck

Some Concrete Examples:

■ This is Cheating:

- Searching the internet with the phrase 15-213, 15213, 213, 18213, etc.
- That's right, just entering it in a search engine
- Looking at someone's code on the computer next to yours
- Giving your code to someone else, now or in the future
- Posting your code on the internet, now or in the future
- Hacking the course infrastructure

This is OK (and encouraged):

- Googling a man page for fputs
- Asking a friend for help with gdb
- Asking a TA or course instructor for help, showing them your code, ...
- Looking in the textbook for a code snipet
- Talking about a (high-level) approach to the lab with a classmate

A Scenarios

Alice is working on malloc lab and is just plain stuck. her code is seg faulting and she doesn't know why. It is only 2 days until malloc lab is due and she has 3 other assignments due this same week. She is in the cluster.

Bob is sitting next to her. He is pretty much done.

Sitting next to Bob is Charlie. He is also stuck.

- 1. Charlie gets up for a break and Bob makes a printout of his code and leaves it on Charlie's chair.
- 2. Charlie finds a copy of the malloc code on the floor, looks it over, and then copies one function, but changes the names of all the variables.

Some More Scenarios

Alice is working on malloc lab and is just plain stuck. her code is seg faulting and she doesn't know why. It is only 2 days until malloc lab is due and she has 3 other assignments due this same week. She is in the cluster.

Bob is sitting next to her. He is pretty much done.

Sitting next to Bob is Charlie. He is also stuck.

- 1. Bob offers to help Alice and they go over her code together.
- 2. Bob gets up to go to the bathroom and Charlie looks over at his screen to see how Bob implemented his free list.
- 3. Alice asks Charlie how to set a conditional breakpoint so her program only stops on certain conditions. Charlie tells her how.
- 4. Alice shows her code to a TA and the TA points out where the seg fault is happening.

Textbooks

Randal E. Bryant and David R. O'Hallaron,

- Computer Systems: A Programmer's Perspective, Third Edition (CS:APP3e),
 Pearson, 2016
- http://csapp.cs.cmu.edu
- This book really matters for the course!
 - How to solve labs
 - Practice problems typical of exam problems

Brian Kernighan and Dennis Ritchie,

- The C Programming Language, Second Edition, Prentice Hall, 1988
- Still the best book about C, from the originators

Course Components

Lectures

Higher level concepts

Assessment 0

- **15-/18-213**
- 15-513 Online Academic Integrity Violation Training

■ Labs (7)

- The heart of the course
- 1-2 weeks each
- Provide in-depth understanding of an aspect of systems
- Programming and measurement

Exams (midterm + final)

Test your understanding of concepts & mathematical principles

Optional Homeworks

Getting Help

- Class Web page: http://www.cs.cmu.edu/~213
 - Complete schedule of lectures, exams, and assignments
 - Copies of lectures, assignments, exams, solutions
 - Clarifications to assignments
 - Please check out the "What's New?" section on the web page

Getting Help

- **■** Piazza: Post private questions
- Staff mailing list: 15-213-staff@cs.cmu.edu
 - Use this for all communication with the teaching staff
 - Always CC staff mailing list during email exchanges
 - Send email to individual instructors only to schedule appointments
- Office hours (starting Fri May 27):
 - Fridays 12:00-1:20, WeH 5207
- 1:1 Appointments
 - You can schedule 1:1 appointments with any of the teaching staff

Policies: Labs And Exams

Work groups

You must work alone on all lab assignments

Handins

- Labs due at 11:59pm
- Electronic handins using Autolab (no exceptions!)

Exams

- Exams will be online in network-isolated clusters
- Held over multiple days. Self-scheduled; just sign up!

Appealing grades

- In writing and email to Prof. Railing within 7 days of completion of grading (GHC 6005 and bpr@cs.cmu.edu)
- Follow formal procedure described in syllabus

Facilities

■ Labs will use the Intel Computer Systems Cluster

- The "shark machines"
- linux> ssh shark.ics.cs.cmu.edu
- 21 servers donated by Intel for 213
 - 10 student machines (for student logins)
 - 1 head node (for Autolab server and instructor logins)
 - 10 grading machines (for autograding)
- Each server: Intel Core i7: 8 Nehalem cores, 32 GB DRAM, RHEL 6.1
- Rack-mounted in Gates machine room
- Login using your Andrew ID and password

■ Getting help with the cluster machines:

Please direct questions to staff mailing list

Timeliness

Grace days

- 5 grace days for the semester
- Limit of up to 2 grace days per lab used automatically one grace day only for the first 2 labs, no grace day for the last lab
- Covers scheduling crunch, out-of-town trips, illnesses, minor setbacks
- Save them until late in the term!

Lateness penalties

- Once grace day(s) used up, get penalized 15% per day
- No handins later than 3 days after due date

Catastrophic events

- Major illness, death in family, ...
- Formulate a pla

Advice

Really, Really Hard!

Once you start running late, it's really hard to catch up

Other Rules of the Lecture Hall

- Laptops: permitted
- **■** Electronic communications: forbidden
 - No email, instant messaging, cell phone calls, etc
- Presence in lectures: voluntary, recommended
- No recordings of ANY KIND

Policies: Grading

- Exams (50%): midterm (20%), final (30%)
 OR 10% /40% for 15-513 students
- Labs (50%): weighted according to effort
- Final grades based on a straight scale with possibly a small amount of curving (and possibly influenced by the homeworks)

Programs and Data

Topics

- Bits operations, arithmetic, assembly language programs
- Representation of C control and data structures
- Includes aspects of architecture and compilers

- L1 (datalab): Manipulating bits
- L2 (bomblab): Defusing a binary bomb
- L3 (attacklab): The basics of code injection attacks

The Memory Hierarchy

Topics

- Memory technology, memory hierarchy, caches, disks, locality
- Includes aspects of architecture and OS

- L4 (cachelab): Building a cache simulator and optimizing for locality.
 - Learn how to exploit locality in your programs.

Exceptional Control Flow

Topics

- Hardware exceptions, processes, process control, Unix signals, nonlocal jumps
- Includes aspects of compilers, OS, and architecture

- L5 (tshlab): Writing your own Unix shell.
 - A first introduction to concurrency

Virtual Memory

Topics

- Virtual memory, address translation, dynamic storage allocation
- Includes aspects of architecture and OS

- L6 (malloclab): Writing your own malloc package
 - Get a real feel for systems-level programming

Networking, and Concurrency

Topics

- High level and low-level I/O, network programming
- Internet services, Web servers
- concurrency, concurrent server design, threads
- I/O multiplexing with select
- Includes aspects of networking, OS, and architecture

- L7 (proxylab): Writing your own Web proxy
 - Learn network programming and more about concurrency and synchronization.

Lab Rationale

- Each lab has a well-defined goal such as solving a puzzle or winning a contest
- Doing the lab should result in new skills and concepts
- We try to use competition in a fun and healthy way
 - Set a reasonable threshold for full credit
 - Post intermediate results (anonymized) on Autolab scoreboard for glory!

Autolab (https://autolab.andrew.cmu.edu)

■ Labs are provided by the CMU Autolab system

- Project page: http://autolab.andrew.cmu.edu
- Developed by CMU faculty and students
- Key ideas: Autograding and Scoreboards
 - Autograding: Providing you with instant feedback.
 - Scoreboards: Real-time, rank-ordered, and anonymous summary.
- Used by over 3,000 students each semester

With Autolab you can use your Web browser to:

- Download the lab materials
- Handin your code for autograding by the Autolab server
- View the class scoreboard
- View the complete history of your code handins, autograded results, instructor's evaluations, and gradebook.
- View the TA annotations of your code for Style points.

Autolab accounts

- Students enrolled 10am on Mon, May 16 have Autolab accounts
- You must be enrolled to get an account
 - Autolab is not tied in to the Hub's rosters
 - If you do NOT have an Autolab account for 213/513 this semester, please add your name to the following Google form. The link is available from the course web page.

https://docs.google.com/forms/d/10WuSWQCs-LCQPQcKJ5xzLjlLCYPSg799QBH0229GYMg/viewform?c=0&w=1&usp=mail_ form_link

We will update the autolab accounts once a day, so check back in 24 hours.

■ For those who are waiting to add in, the first lab (datalab) will be available on the Schedule page of the course Web site.

Waitlist questions

- Nicole Stenger <u>nstenger@cs.cmu.edu</u>
- Please don't contact the instructors with waitlist questions.

Linux Bootcamp

TBD

Welcome and Enjoy!