Principles of Software Construction: Objects, Design, and Concurrency

Part 2: Object-oriented analysis and design

Object-oriented design: Responsibility assignment

**Charlie Garrod** 

Bogdan Vasilescu



17-214



#### Administrivia

- Reading due today: UML & Patterns Ch. 14, 15, and 16
- Midterm exam Thursday in class
  - Review session Wednesday 5 7 pm, MM A14
- Homework 4a due next Thursday
  - Mandatory design review meeting before the homework deadline

2

### Key concepts from last Thursday

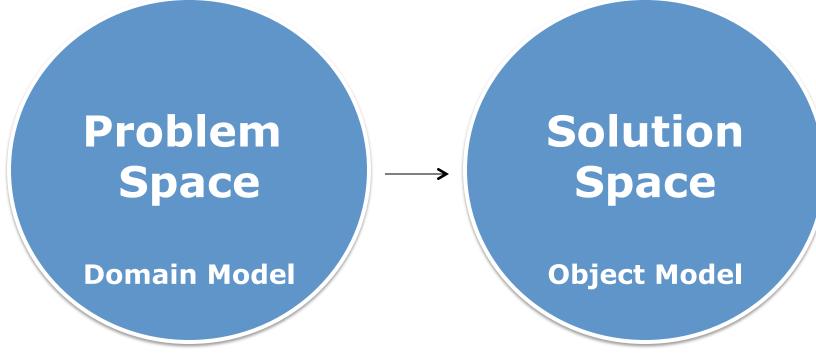


### **Design principles**

- Low coupling
- Low representational gap
- High cohesion



Our path toward a more formal design process

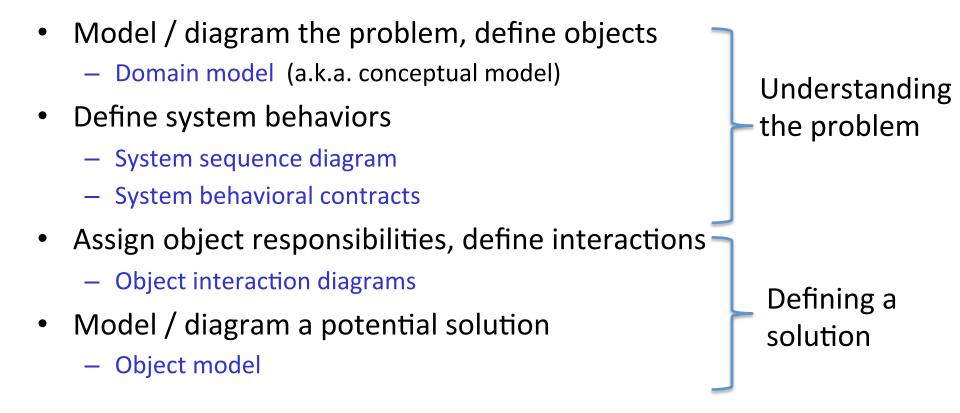


- Real-world concepts
- Requirements, concepts
- Relationships among concepts
- Solving a problem
- Building a vocabulary

- System implementation
- Classes, objects
- References among objects and inheritance hierarchies
- Computing a result
- Finding a solution



# Artifacts of this design process





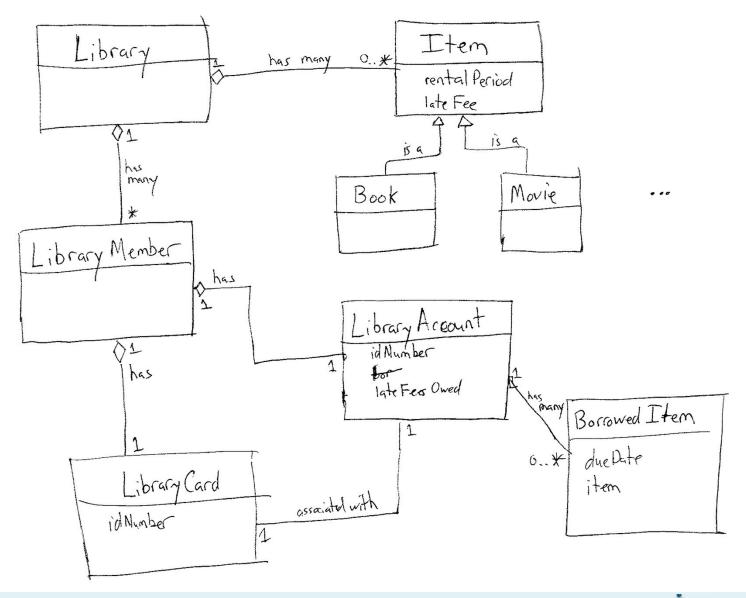
# Building a domain model

A public <u>library</u> typically stores a collection of <u>books</u>, <u>movies</u>, or other <u>library</u> <u>items</u> available to be <u>borrowed</u> by people living in a community. Each <u>library</u> <u>member</u> typically has a <u>library account</u> and a <u>library card</u> with the account's <u>ID</u> <u>number</u>, which she can use to <u>identify</u> herself to the library.

A member's library account records which items the member has borrowed and the <u>due date</u> for each <u>borrowed item</u>. Each type of item has a <u>default rental</u> <u>period</u>, which determines the item's due date when the item is borrowed. If a member returns an item after the item's due date, the member owes a <u>late fee</u> specific for that item, an amount of money recorded in the member's library account.



### An example domain model for a library system





Institute for SOFTWARE RESEARCH

### Notes on the library domain model

- All concepts are accessible to a non-programmer
- The UML is somewhat informal
  - Relationships are often described with words
- Real-world "is-a" relationships are appropriate for a domain model
- Real-word abstractions are appropriate for a domain model
- Iteration is important
  - This example is a first draft. Some terms (e.g. Item vs. LibraryItem, Account vs. LibraryAccount) would likely be revised in a real design.
- Aggregate types are usually modeled as classes
- Primitive types (numbers, strings) are usually modeled as attributes



### Artifacts of this design process

- Model / diagram the problem, define objects
  - Domain model (a.k.a. conceptual model)
- Define system behaviors
  - System sequence diagram
  - System behavioral contracts
- Assign object responsibilities, define interactions
  - Object interaction diagrams
- Model / diagram a potential solution
  - Object model



Today

Understanding system behavior with sequence diagrams

- A system sequence diagram is a model that shows, for one scenario of use, the sequence of events that occur on the system's boundary
- Design goal: Identify and define the interface of the system
  - Often two components: A user and the overall system



Understanding system behavior with sequence diagrams

- A system sequence diagram is a model that shows, for one scenario of use, the sequence of events that occur on the system's boundary
- Design goal: Identify and define the interface of the system
   Often two components: A user and the overall system
- Input: Domain description and one use case
- Output: A sequence diagram of system-level operations
  - Include only domain-level concepts and operations



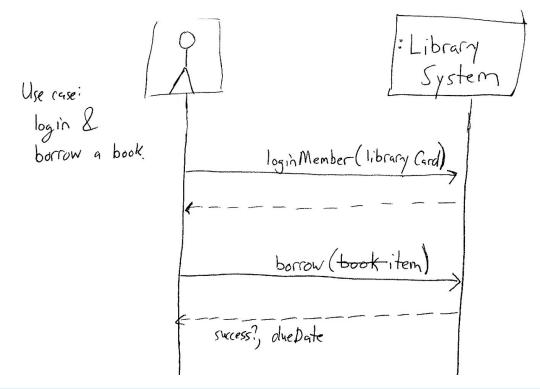
### One sequence diagram for the library system

Use case scenario: A library member should be able to use her library card to log in at a library system kiosk and borrow a book. After confirming that the member has no unpaid late fees, the library system should determine the book's due date by adding its loan period to the current day, and record the book and its due date as a borrowed item in the member's library account.



### One sequence diagram for the library system

Use case scenario: A library member should be able to use her library card to log in at a library system kiosk and borrow a book. After confirming that the member has no unpaid late fees, the library system should determine the book's due date by adding its loan period to the current day, and record the book and its due date as a borrowed item in the member's library account.





### Build one system sequence diagram for Monopoly

Use case scenario: When a player lands on an unowned property and has enough money to buy the property, she should be able to buy the property for the property's price. The property should no longer be purchasable from the bank by other players, and money should be moved from the player to the bank.



Formalize system behavior with behavioral contracts

- A system behavioral contract describes the pre-conditions and post-conditions for some operation identified in the system sequence diagrams
  - System-level textual specifications, like software specifications



### A system behavioral contract for the library system

Operation: borrow(item)

Pre-conditions: Library member has already logged in to the system. Item is not currently borrowed by another member.

Post-conditions: Logged-in member's account records the newly-borrowed item, or the member is warned she has an outstanding late fee. The newly-borrowed item contains a future due date, computed as the item's rental period plus the current date.



### Distinguishing domain vs. implementation concepts



### Distinguishing domain vs. implementation concepts

- Domain-level concepts:
  - Almost anything with a real-world analogue
- Implementation-level concepts:
  - Implementation-like method names
  - Programming types
  - Visibility modifiers
  - Helper methods or classes
  - Artifacts of design patterns



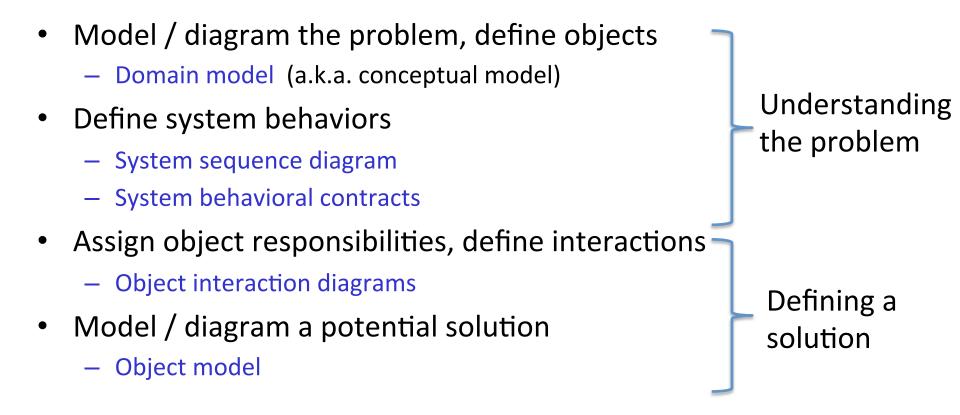
### Draw a domain model for cryptarithm solving

### Summary: Understanding the problem domain

- Know your tools to build domain-level representations
  - Domain models
  - System sequence diagrams
  - System behavioral contracts
- Be fast and (sometimes) loose
  - Elide obvious(?) details
  - Iterate, iterate, iterate, ...
- Get feedback from domain experts
  - Use only domain-level concepts



### Artifacts of our design process





# **Object-oriented programming**

17-214

 Programming based on structures that contain both data and methods

```
public class Bicycle {
  private int speed;
  private final Wheel frontWheel, rearWheel;
  private final Seat seat;
  ...
  public Bicycle(...) { ... }
  public void accelerate() {
    speed++;
  }
  public int speed() { return speed; }
```



```
23 ISI institute for
SOFTWARE
RESEARCH
```

# Responsibility in object-oriented programming

- Data:
  - Private or otherwise encapsulated data
  - Data in closely related objects
- Methods:
  - Private or otherwise encapsulated operations
  - Object creation, of itself or other objects
  - Initiating actions in other objects
  - Coordinating activities among objects



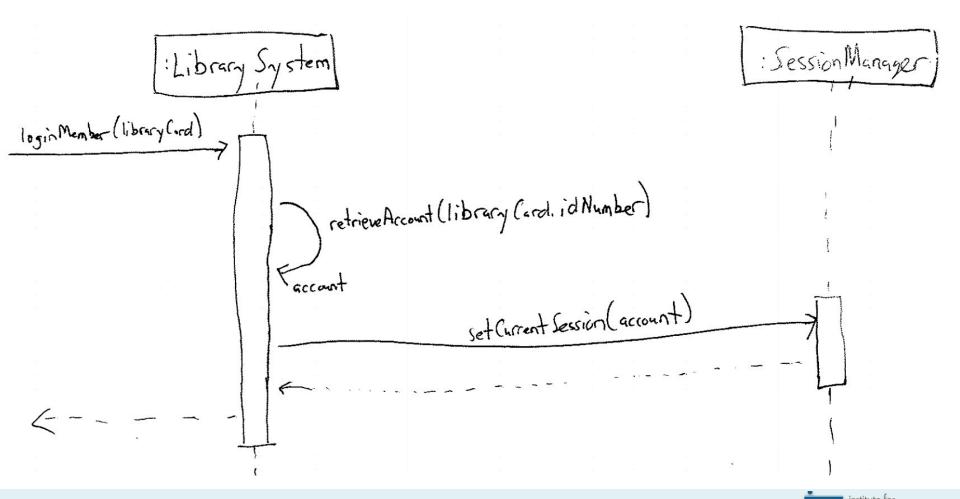
## Using interaction diagrams to assign object responsibility

- For a given system-level operation, create an object interaction diagram at the *implementation-level* of abstraction
  - Implementation-level concepts:
    - Implementation-like method names
    - Programming types
    - Helper methods or classes
    - Artifacts of design patterns



#### Example interaction diagram #1

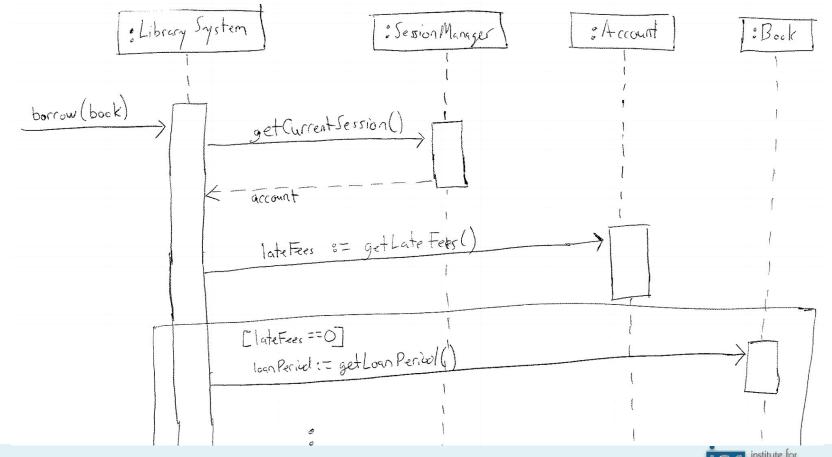
Use case scenario: A library member should be able to use her library card to log in at a library system kiosk and ...



26

### Example interaction diagram #2

Use case scenario: ...and borrow a book. After confirming that the member has no unpaid late fees, the library system should determine the book's due date by adding its loan period to the current day, and record the book and its due date as a borrowed item in the member's library account.



27

Interaction diagrams help evaluate design alternatives

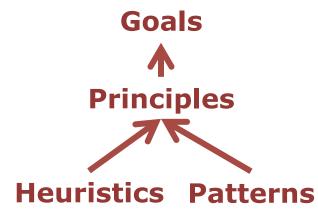
Create two possible interaction diagrams:

- 1. Solving a cryptarithm, assuming that the cryptarithm class has responsibility for solving itself
- 2. Solving a cryptarithm, assuming that a main method (or another delegated method or class) has responsibility for solving the cryptarithm



### Heuristics for responsibility assignment

- Controller heuristic
- Information expert heuristic
- Creator heuristic



# The controller heuristic

- Assign responsibility for all system-level behaviors to a single system-level object that coordinates and delegates work to other objects
  - Also consider specific sub-controllers for complex use-case scenarios
- Design process: Extract interface from system sequence diagrams
  - Key principles: Low representational gap and high cohesion



### Information expert heuristic

- Assign responsibility to the class that has the information needed to fulfill the responsibility
  - Initialization, transformation, and views of private data
  - Creation of closely related or derived objects



# Responsibility in object-oriented programming

- Data:
  - Private or otherwise encapsulated data
  - Data in closely related objects
- Methods:
  - Private or otherwise encapsulated operations
  - Object creation, of itself or other objects
  - Initiating actions in other objects
  - Coordinating activities among objects



### Information expert heuristic

- Assign responsibility to the class that has the information needed to fulfill the responsibility
  - Initialization, transformation, and views of private data
  - Creation of closely related or derived objects
- Design process: Assignment from domain model
  - Key principles: Low representational gap and low coupling



### Use the information expert heuristic

- In Homework 3, what object should have the responsibility to solve a cryptarithm?
- What is the relevant information?



### Use the information expert heuristic

- In Homework 3, what object should have the responsibility to solve a cryptarithm?
- What is the relevant information?
  - Who knows the # of digits (e.g. base 10) in the cryptarithm?
  - Who knows the letters of the cryptarithm?
  - Who can evaluate the cryptarithm expressions to check for equality?



Another design principle: Minimize conceptual weight

- Label the concepts for a proposed object
  - Related to representational gap and cohesion



### Creator heuristic: Who creates an object Foo?

- Assign responsibility of creating an object Foo to a class that:
  - Has the data necessary for initializing instances of Foo
  - Contains, aggregates, or records instances of Foo
  - Closely uses or manipulates instances of Foo
- Design process: Extract from domain model, interaction diagrams
  - Key principles: Low coupling and low representational gap



#### Use the creator heuristic

• In Homework 3, what object should have the responsibility for creating the permutation generator?



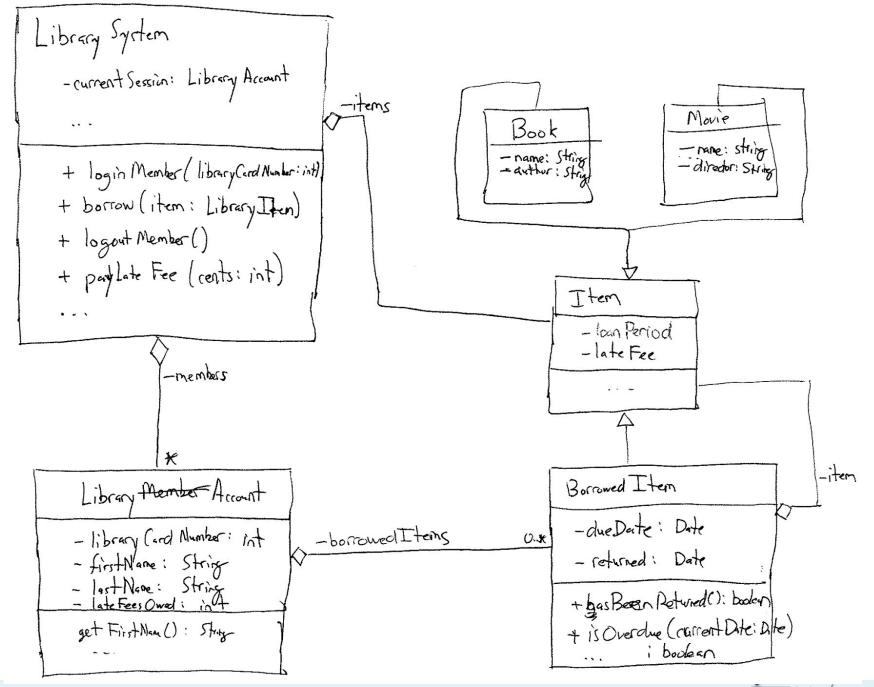
# Object-level artifacts of this design process

- Object interaction diagrams add methods to objects
  - Can infer additional data responsibilities
  - Can infer additional data types and architectural patterns
- Object model aggregates important design decisions
  - Is an implementation guide

### Creating an object model

- Extract data, method names, and types from interaction diagrams
  - Include implementation details such as visibilities







#### Create an object model for your cryptarithm solver



17-214

#### Summary:

- Domain-level models help you understand the problem domain
- Object-level interaction diagrams and object model systematically guide the design process
  - Convert domain model, system sequence diagram, and contracts to object-level responsibilities
- Use heuristics to guide, but not define, design decisions
- Iterate, iterate, iterate...

